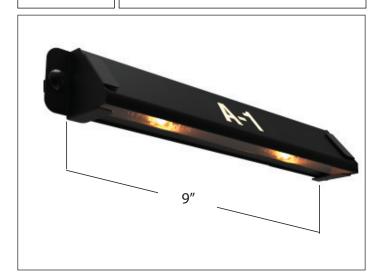
12V Fant

Fantasma™ Seat Titanium



CAT:		FEET:
TYPE:	PROJECT:	



Discreet, seat-mounted, hidden source LED lighting system featuring an optically clear directional lens.

Features

- Compact (9" x 1¼" x 1¼") tamper-resistant fixture offers hidden linear light source.
- Optically clear polycarbonate co-extruded directional lens features 90° lighting cut-off for hidden, discreet illumination. An optional row indicator window is available.
- Efficient, modular design incorporates replaceable PCB that easily snaps into Titanium series modules for easy and economical maintenance. Includes 48" Super-flex conduit for wireway connection.
- Use with Two-Tone Bullnose stair nosing with wireway reflective edge.

Mounting

Fantasma[™] Seat Light is adaptable for stationary no pivot arms, hard or fabric surface mount. Suggested mounting height above floor is 12″-16″.

Applications

Ideal for seat mounted aisle lighting applications.

Warranty

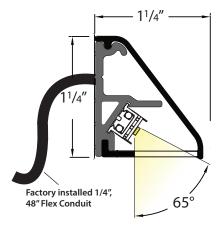
5 years

Technical Information

LEDs Brightness	Low	Standard				
*Lumens/ft	28	42				
*Watts/unit	1.1	1.62				
Lumen/watt	26					
CRI	>80/TYP83					
Kelvin Temp	1900K, 2700K, 3000K, 3500K Red, Blue,					
Rated Life	75,000	hrs.				
Operating Voltage	12V [DC .				
Power Supply	Class 2					
Dimmable	Yes					

^{* 3000}K Sample

Profile Dimensions



Optional Row Indicator Window





Recommended Power Supplies

ADUL - NON DIMMING

DESCRIPTION	CAT NO	APPLICATION	PRIMARY VOLTAGE	SECONDARY VOLTAGE	CIRCUIT BREAKERS	MAX LOAD	CIRCUIT CAPACITY
ADUL Series Class 2 Transformer	ADUL-80-1-5-12-D	Indoor / Damp	100-277V AC 5o⁄60 HZ	12V DC	1	60W	5A
	ADUL-150-2-5-12-D				2	2x60W	2x5A
	ADUL-240-3-5-12-D				3	3x60W	3x5A
Transformer	ADUL-320-4-5-12-D				4	4x60W	4x5A

ADUL - 0-10V DIMMING

DESCRIPTION	CAT NO	APPLICATION	PRIMARY VOLTAGE	SECONDARY VOLTAGE	CIRCUIT BREAKERS	MAX LOAD	CIRCUIT CAPACITY
ADUL Series	ADUL-80-1-5-12-DOT	Indoor / Damp	100-277V AC 5o/60 HZ	12V DC	1	60W	5A
	ADUL-150-2-5-12-DOT				2	2x60W	2x5A
Class 2 Transformer	ADUL-240-3-5-12-DOT				3	3x60W	3x5A
Transformer	ADUL-320-4-5-12-DOT				4	4x60W	4x5A

ADUL - DMX SINGLE ADDRESS

DESCRIPTION	CAT NO	APPLICATION	PRIMARY VOLTAGE	SECONDARY VOLTAGE	CIRCUIT BREAKERS	MAX LOAD	CIRCUIT CAPACITY
ADUL Series Class 2	ADUL-80-1-5-12-DIN				1	60W	5A
	ADUL-150-2-5-12-DIN	Indoor / Damp	100-277V AC 5o/60 Hz	12V DC	2	2x60W	2x5A
Transformer	ADUL-240-3-5-12-DIN	zamp	70111p 30'60 HZ		3	3x60W	3x5A

ADUL - DMX MULTI ADDRESS

DESCRIPTION	CAT NO	APPLICATION	PRIMARY VOLTAGE	SECONDARY VOLTAGE	CIRCUIT BREAKERS	MAX LOAD	CIRCUIT CAPACITY
ADUL Series Class 2 Transformer	ADUL-150-2-5-12-DIN-2		Indoor / 100-277V AC Damp 50%0 Hz	12V DC	2	2x60W	2x5A
	ADUL-240-3-5-12-DIN-3	,			3	3x60W	3x5A
	ADUL-320-4-5-12-DIN-4	'			4	4x60W	4x5A

INFINITY - MLV / ELV / 0-10V / PWM / TRIAC

DESCRIPTION	CAT NO	APPLICATION	PRIMARY VOLTAGE	SECONDARY VOLTAGE	CIRCUIT BREAKERS	MAX LOAD	MIN LOAD	CIRCUIT CAPACITY
Infinity Series Class 2 Transformer	INF-J-30-1-2.5-12	Indoor / Outdoor	100 - 277V AC	12VDC -	1	30W	3W	2.5A
	INF-J-60-1-5-12				1	60W	6W	5A
	INF-J-180-3-5-12				3	3x60W	3x6W	3x5A
	INF-J-300-5-5-12				5	5x60W	5x6W	5x5A



Recommended Dimmers

DIMMING - 0-10V

DESCRIPTION	CAT NO	APPLICATION	INPUT VOLTAGE	OUTPUT VOLTAGE	MAX LOAD
0-10V Dimmer	DIM-LD-010	Indoor	24V DC	24V DC	30 mA max. output (sink only)

DIMMING - MLV

DESCRIPTION	CAT NO	APPLICATION	INPUT VOLTAGE	OUTPUT VOLTAGE	MAX LOAD
	N-600			120V AC	450W
	N-1000				W008
MIV Discourage	N-1500	la da a s	120V AC		1200W
MLV Dimmer	D-600	Indoor			450W
	M-600				450W
	M-1000				800W

DIMMING - ELV

DESCRIPTION	CAT NO	APPLICATION	INPUT VOLTAGE	OUTPUT VOLTAGE	MAX LOAD
ELV Dimmer	ME-600	Indoor	120V AC	120V AC	450W
ELV DIIIIIIlei	DE-300	Indoor	120V AC	120V AC	300W

DIMMING - DMX

DESCRIPTION	CAT NO	APPLICATION	INPUT VOLTAGE	OUTPUT PROTOCOL	MAX UNIVERSE
	TVOQ-1-WH		5V DC	DMX 512	
	TVOQ-2-BK		6V DC		1
DMX Controller	TVOQ-2-WH	Indoor			I
	TVOQ-10-BK-7				
	TVOQ-10-WH-7				2





TVOQ-1-WH WH (White only)





TVOQ-10-XX-7 XX = BK (Black), WH (White)

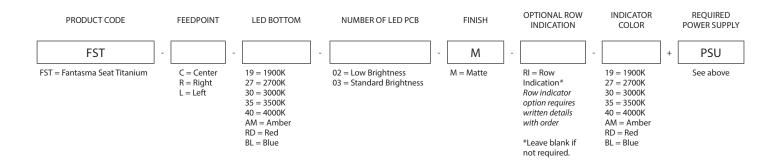




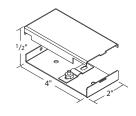
TVOQ-2-XX XX = BK (Black), WH (White)



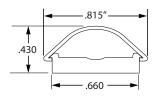
Ordering Information



Mounting Accessories



JBOX-LP Junction box, low profile



BS-CC-8Wall wireway, 8' Black Base & Conduit Cover



BSL-PC-1/4 ¼" Flex Conduit, Black



FANTASMA END CAP FWTT-EC-L Left End Cap (shown) FWTT-EC-R Right End Cap

Replacement Parts



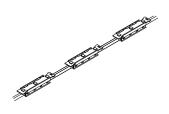
REPLACEMENT PCB FTT-LED-19 1900K FTT-LED-27 2700K FTT-LED-30 3000K FTT-LED-35 3500K FTT-LED-40 4000K FTT-LED-4M Amber FTT-LED-BL Blue

FTT-LED-RD

Red



LOW BRIGHTNESS REPLACEMENT STRAND WITH 2 LED PCB FTT-02-STRAND-19 Replacement Strand With 1900K LED FTT-02-STRAND-27 Replacement Strand With 2700K LED FTT-02-STRAND-30 Replacement Strand With 3000K LED FTT-02-STRAND-35 Replacement Strand With 3500K LED FTT-02-STRAND-40 Replacement Strand With 4000K LED FTT-02-STRAND-AM Replacement Strand With Amber LED FTT-02-STRAND-BL Replacement Strand With Blue LED FTT-02-STRAND-RD Replacement Strand With Red LED



STANDARD BRIGHTNESS REPLACEMENT STRAND WITH 3 LED PCB FTT-03-STRAND-19 Replacement Strand With 1900K LED FTT-03-STRAND-27 Replacement Strand With 2700K LED FTT-03-STRAND-30 Replacement Strand With 3000K LED FTT-03-STRAND-35 Replacement Strand With 3500K LED FTT-03-STRAND-40 Replacement Strand With 4000K LED FTT-03-STRAND-AM Replacement Strand With Amber LED FTT-03-STRAND-BL Replacement Strand With Blue LED FTT-03-STRAND-RD Replacement Strand With Red LED



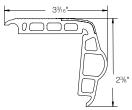
ROW INDICATOR LED FTT-RI-19 1900K FTT-RI-27 2700K FTT-RI-30 3000K FTT-RI-35 3500K FTT-RI-40 4000K FTT-RI-AM Amber FTT-RI-RD Red FTT-RI-BL Blue



REPLACEMENT WINDOW ONLY Snaps easily into position along installed base and interconnects with outer lens cover for seamless profile. FTT-WINDOW



TwoTone Bullnose & Accessories



Bullnose Extrusion BNS-TT-GY-12

TwoTone Bullnose, 12' length, Black/Gray Strip BNS-TT2-GY-12 TwoTone Bullnose, 12' length, Black/2" Gray Strip BNS-SC-GY-12

Bullnose, Solid Gray, 12' Length



Bullnose End Caps BNS-TT-EC-L

End Cap, Left Side Overlap Design, Black

BNS-TT-EC-R

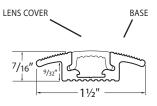
End Cap, Right Side Overlap Design, Black



CC Bullnose End Caps (Carpet-To-Carpet) BNS-CC-TT-EC-L

End Cap, Carpet-To-Carpet, Left Side, Black BNS-CC-TT-EC-R

End Cap, Carpet-To-Carpet, Right, Black



CC & CW Wire Way Combo - Base & Lens WW-CC-BK-8

Carpet to Carpet Base and Cover 8' - Black WW-CC-GY-8

Carpet to Carpet Base and Cover 8' - Gray WW-CW-BK-8

Carpet to Wall Base and Cover 8' - Black WW-CW-GY-8

Carpet to Wall Base and Cover 8' - Gray

CC & CW Wire Way Base ONLY WW-CW-BS-8

Base Only, Carpet to Wall, Black, 8' WW-CC-BS-8

Base Only, Carpet to Carpet, Black, 8'

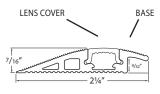
CC & CW Wire Way Lens ONLY WW-TC-CL-8

Lens Cover Only, Clear, 8' WW-TC-BK-8 Lens Cover Only, Black, 8'

WW-TC-BZ-8 Lens Cover Only, Bronze, 8'

WW-TC-GY-8

Lens Cover Only, Gray, 8'



CE Wire Way Combo - Base & Lens WW-CE-BK-8

Carpet to Edge Base and Cover 8' - Black WW-CE-GY-8

Carpet to Edge Base and Cover 8' - Gray

CE Wire Way Base ONLY WW-CE-BS-8

Base Only, Carpet To Edge, Black, 8'

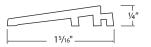
CE Wire Way Lens ONLY

WW-TC-CL-8 Lens Cover Only, Clear, 8' WW-TC-BK-8 Lens Cover Only, Black, 8'

WW-TC-BZ-8

Lens Cover Only, Bronze, 8' WW-TC-GY-8

Lens Cover Only, Gray, 8'



BNS-TT-R-12

Step Reducer, 12' Section



STP-EXTNDR-12

Bullnose Step Landing Tread Extender, 12'



ADH-MB-75AM-10

Extrusion adhesive, 10.1 oz tubes, sold individually. 30 per case.

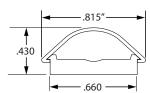
ADH-MB-75AM-29

Extrusion adhesive, 29 oz tubes, sold individually. 12 per case.



ADH-IA-10.2-CA

End Cap Adhesive, Clear liquid adhesive for end caps. 10.2 oz tubes sold individually. 12 per case.



BS-CC-8

Wall wireway, 8' Black Base & Conduit Cover



TM-3/16

Concrete Screw 3/16" x 13/4"



RONDB-5/32

Concrete Drill Bit 5/32"